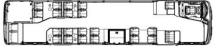
STREETWAY



12 m • 18.75 m CITY BUS LOW FLOOR - CURSOR 9 CNG EURO VI STEP E



3 doors

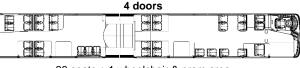


24 seats + 1 wheelchair & pram area 24 to 32 Seats

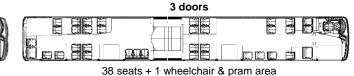


26 seats + 1 wheelchair & pram area 26 to 34 Seats





36 seats + 1 wheelchair & pram area 31 to 47 Seats



33 to 49 Seats

		12 m	18.75 m
LENGTH		12,000 mm	18,750 mm
WIDTH		2,540 mm	
HEIGHT		3,390 mm	
WHEELBASE		5,900 mm	5,900 / 6,740 mm
FRONT / REAR OVERHANG		2,700 / 3,400 mm	2,700 / 3,400 mm
FRONT / REAR TRACK		2,160 / 1,890 mm	2,160 / 1,890 mm
FRONT / REAR INTERNAL HEIGHT		2,438 / 2,431 mm	2,438 / 2,431 mm
FRONT / MIDDLE / REAR DOOR ACCESS HEIGHT		330 / 330 / 330 mm	330 / 330 / 330 / 330 mm
FRONT / MIDDLE / REAR DOOR WIDTH		1,200 mm	
EXTERNAL TURNING CIRCLE		11,600 mm	12,000 mm
INTERNAL TURNING CIRCLE		3,500 mm	4,700 mm
KERB-TO-KERB TURNING RADIUS		9,200 mm	10,100 mm
APPROACH / DEPARTURE ANGLES		7 °/ 7 °	7 °/ 7 °
MAX. TECHNICALLY PERMISSIBLE GVW*		20,000 [*] kg	29,000 [*] kg
MAX. TECHNICALLY PERMISSIBLE AXLE LOADS	FRONT AXLE	7,750 [*] kg	8,000* kg
	MIDDLE AXLE	-	11,500 [*] kg
	REAR AXLE	12,500 [*] kg	12,500 [*] kg

* Max allowed vehicle axles load and GVW is depending on local regulation in registration country

	CURSOR 9 CNG EURO VI		
	12 m	18.75 m	
POWER	228 kW (310 hp) at 1,900 rpm	264 kW (360 hp) at 1,900 rpm	
TORQUE	1,300 Nm at 1,100 rpm	1,640 Nm at 1,100 rpm	
DISPLACEMENT	8.7 liters		

6 cylinders in line, longitudinal at the rear



12 m / 18.75 m CITY BUS LOW FLOOR - CURSOR 9 CNG EURO VI STEP E

BODY AND EXTERIOR EQUIPMENT

- Vehicle Type M3 Class 1 (EU type approval)
- ECE R 107.07 compliant
- Steel construction with anti-corrosion by cataphoresis treatment
- Self supporting structure made of 6 panels welded together
- Roof made of sandwich composite panel (fiberglass + polystyrene + fiberglass)
- Side panel aluminum segments glued to body
- Front and rear bumpers made of polyester
- Doors with inward opening, with manual ramp at second door
- Access to rear engine compartment by engine door, by rear upper flap.
- by left side maintenance flaps and through interior engine flap

INTERIOR EQUIPEMENT

- · Passenger seats Kiel IDEO, seat trimming plastic
- 1 wheelchair place (UFR), combine with place for pram (12 m),
- 1 wheelchair place (UFR) + 1 place for pram (18 m)
- Roof center finishing panels covered formica by vinylex (leatherette)
- Roof side covers made of molded ABS
- · Painted handrails or stainless steel as option
- 6 kg fire extinguisher inside driver cabin
- 8 stop buttons and sign box on front (12 m), in case 18 m 13 stop buttons

ELECTRICAL EQUIPMENT

- Multiplex electric system
- · Charged batteries 2x 225 Ah, mounted on a sliding tray
- Alternators: 2 x 150 A for 12 m and 3 x 150 A for 18.75 m
- Electric circuit battery switch on dashboard and manual in battery compartment
- NATO plug for battery charging
- Protection electric circuits by resettable fuses
- Audio preparation: driver speaker, wiring with speakers in passengers' area
- 6 pcs (12 m), 8 pcs (18 m), amplifier Yılka
- Interior LED roof lighting (switch for different light intensity) and driver area
- LED for DRL, side markers and door accesses
- · Upper LED rear lights (stop and direction lamps)

WINDOWS/ THERMAL COMFORT

- Tinted side windows
- · Tilting upper part ventilation windows in standard or sliding as option
- Manual sliding driver's window
- Roof hatches glazed, manually operated in standard or electrically as optior
- Thermal insulation of sides panel
- Thermal and sound insulation of engine compartment
- Heating front box
- De-icing of windscreen by front box blowers
- · Ventilation of driver area by front box through dashboard nozzles

DRIVER'S COMPARTMENT

- External rear view mirrors with electric de-icing, manual control
- Closed driver cabin, driver door with half glazing · Adjustable driver dashboard on steering wheel column and left side
- console Upper driver's storage
- 2 adjustable air ducts on dashboard and 2 foots nozzles for driver thermal
- comfort
- · Driver seat with air suspension with safety belt

OPTIONAL 12 m: 2 or 3 door versions

OPTIONAL

OPTIONAL

OPTIONAL

OPTIONAL

Front fog lamps

Microphone for driver

- 18 m: 3 or 4 door versions

2 wheelchairs layout (12 m)

Electrical wheelchair access ramp

Personalized seat's trimming (fabric with foam)

2 wheelchairs + 1 pram layout (18 m)

Amplifier Bosch instead of standard

Floor heating by 2 heaters (12 m),

(12 m); 48 kW /2x24 kW/ (18 m)

A/C unit roof-mounted for passengers, 39 kW

by 3 heaters (18 m)

Independent heater 30 kW

A/C with reheating function

Double glazed side windows

Double glazed door glazing

Electric control rear view mirrors Different driver cabin door option

Optional driver seats Grammer, ISRI

· Fire detection of engine compartment with alert on dashboard

· Upper exhaust pipe with outlet on the roof toward back

· Engine fire extinguisher system with water mist

GEARBOX

ENGINE

- Standard versions: automatic gearbox VOITH Diwa 6 with SENSOTOP or ZF Ecolife 2 with TOPODYN
- 3 or 6 touch gearbox selector

REAR AXLE

- Lowered rear axle ZF AV 133
- Lowered middle axle ZF AVN 132 (18 m)
- Anti-roll bar
- Max vehicle speed is limited up to 90 km/h

FRONT AXLE/ STEERING

After treatment system

- Front axle IFS RL 82 EC with independent suspens
- Worm-type steering Hema with integrated power st

SUSPENSION

 Electronic full air suspension with self-levelling func vehicle kneeling function

COMPRESSED AIR

- Dual cylinder air compressor 630 cm³
- · APU unit in air circuit with function air processing (air drying and oil separation)
- Low carbon steel air tanks

BRAKES

- Pneumatically-controlled service brake, front and rebrakes
- E.B.S. (A.B.S. with A.S.R.)
- Dual independent circuits front and rear
- Parking brake

RETARDER

 Hvdraulic retarder incorporated into the gearbox and to the service brake pedal

GAS TANK

- 12 m: 4 longitudinal bottles (1280 liters) CNG3
- 18 m: 5 longitudinal bottles (1600 liters) CNG3
- NGV2 Left and Rear right hand side filling

TYRES AND WHEELS

- Type: 275/70 R22.5 148/145 J
- Steel Rims 22.5x7.5

	Length	Axle Ratio
	12 m	5,76 (S) / 6,2 (O)
	18,75 m	6,20(S) / 5,76 (O)
sion teering		
ction,		
ear disks	OPTIONAL • ESP (12m only)	
nd linked	• Manual lever to control re	etarder
	 12 m: 5 longitudinal bottle 18 m: 5 longitudinal bottle (1805 liters) - CNG3 	es (1600 liters) – CNG3 es + 1 transversal bottles
	• Other tires brands	



OPTIONAL

Longth

Exhaust pipe outlet at ground level toward back

Avle Patic