URBANWAY



Urbanway I2 m - Tector 7 Diesel EURO VI

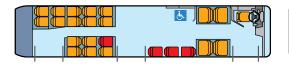


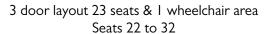


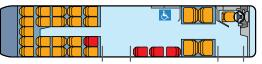












2 door layout 28 seats & 1 wheelchair area Seats 27 to 37

| Length | 12 000 mm |
|---|--------------------|
| Width | 2 500 mm |
| Height (without / with Air Cond.) | 2 846 / 3 066 mm |
| Wheelbase | 6 I 20 mm |
| Front / rear overhang | 2 710 / 3 170 mm |
| Front / rear track | 2 087 / I 869 mm |
| Front / rear internal height | 2 378 mm |
| Front / middle / rear door access height | 320 / 330 / 340 mm |
| Front / middle / rear door width | I 200 mm |
| Wall-to-wall turning radius | 10 785 mm |
| Kerb-to-kerb turning radius | 9 000 mm |
| Approach / departure angles | 7° / 7° |
| GVW* (max. legally permitted weight depends on local legislation) | 19 000 kg |
| Max. front axle load* | 7 500 kg |
| Max. rear axle load tech. admitted* | 13 000 kg |

| | Tector 7 EURO VI | |
|---|------------------------------------|--|
| Power | 210 kW (285 HP) at 2200 – 2500 rpm | |
| Torque | l 000 Nm at l 250 – l 700 rpm | |
| Displacement | 6.7 litres | |
| 6 cylinders in line, vertical longitudinal at the rear, Common Rail | | |

^{*} depending on local regulations



Urbanway 12 m - Tector 7 Diesel EURO VI

BODY AND EXTERIOR EQUIPMENT

- Homologation Class I
- Steel construction with anti-corrosion treatment by cataphoretic immersion
- · Self-supporting structure made of 6 sections bolted together
- Roof panel in sheet metals; front and rear face in polyester
- Side panels in sheet aluminum
- · Front and rear bumpers, lateral protection of lower panels in polyester
- Front, middle and rear doors with internal roto-translating pneumatic opening with full low floor access
- Access to rear engine compartment with 3 separate opening panels
- "Kneeling"

INTERIOR EOUIPEMENT

- Passenger seats type Compin Perseus, SB09 or Ster 8MS
- · Seats trimming: plastic or fabric or fabric with foam
- Centre section of roof trim in polypropylene and roof opening panels in extruded aluminium
- Columns and handrails in epoxy paint or stainless steel
- Rear-view mirror for door controlling
- 6 kg fire extinguisher

ELECTRICAL EOUIPMENT

- Multiplex of the driveline and vehicle
- 24 V batteries 225 Ah mounted on a tray with or without manual battery cut-out
- I50A + I50A Alternators
- · Recharging socket and engine starting button
- · Protection by thermal circuit breakers or thermal magneto
- Electrical load lightening device
- Sound system predisposition (without speakers and aerial)
- · LED D.R.L. and side markers
- LED rear lighting block, optional elevated LED repeaters
- LED lighting of driver area and door accesses
- · Passenger compartment lighting with left & right LED continuous lighting

WINDOWS / THERMAL COMFORT

- TSA tinted or reflective windscreen
- TSA simple or double glazing tinted doors
- · Tinted sliding driver's window
- Tinted or heat-shielding side windows
- Upper part of side windows fixed, tilting or sliding, with lock
- · Thermal insulation of side walls and roof panel
- Thermal and sound insulation of engine compartment
- De-icing of windscreen and the driver's window
- Heating in the passenger compartment by using I heater unit with blower and by I radiator with blower or by 2 heater units with blower and 2 radiators with blower
- Independent additional heating 30 kW

DRIVER COMPARTMENT

- EBSF compliant driver area
- Elevated driver position (2 steps)
- · Adjustable steering wheel and dashboard in height and inclination
- Front or upper left air intake
- Upper driver's luggage compartment (motorbike helmet size)
- · ISRI Fully adjustable driver air suspension seat
- 6 outlets for driver HVAC

Optional:

Optional:

Ontional:

function

· Front fog lamps

· LED indirect ceiling lighting

Manual or electric powered

· Air conditioning on the roof

with or without reheating

roof hatches, glass or opaque

- · External pneumatic sliding doors (except front door)
- · 800 mm manual or electrical wheelchair access ramp
- · Wheel covers on front wheels

ENGINE

- Hi-eSCR after treatment systém: diesel oxidation catalyst, diesel particulate filter, selective catalytic reduction of NOx with urea, clean up catalyst
- · Diesel filter heater
- · Fire detection of engine compartment

GEARBOX

- Automatic gearbox ZF Ecolife or VOITH Diwa 6 with SENSOTOP
- 3 or 6 touch gearbox selector
- REAR AXLE
- Inverse double reduction rear axle ZF AV132

FRONT AXLE / STEERING

- Independent wheels front axle RI75U
- Worm-type steering ZF type 8098 with integrated power steering

SUSPENSION

• Full air suspension with self-leveling sensor, kneeling, raising / lowering

COMPRESSED AIR

- Dual cylinder air compressor 630 cm³ (pressure 10 bar)
- Air dryer & oil capture
- Manual bleeding valves on the air tanks, inflation taps

- Pneumatically-controlled service brake, front and rear disks brakes
- EBS. ABS with ASR
- Dual independent circuits front and rear
- · Parking brakes: low air pressure warning system on the rear brakes
- Electric operating brake

RETARDER

• Hydraulic speed limiter incorporated into the gearbox and linked to the service brake

FUEL TANK AND UREA TANK

 230 or 300 liters of diesel and 54 liters of urea. right hand side filling next to front door

TYRES AND WHEELS

• 275 / 70 R22.5, 148 / 145 | or 150 / 145 | (suits up to 7,5 t front axle load)

Optional:

Optional:

· Exhaust pipe on the roof

· Oil change by suction device

· Centralized filling (water and oil)

· Fire extinguisher with water fog spray

| | Engine | Tector 7 (286 HP) | | |
|--|------------|-------------------|------------|--|
| | Ratio (ZF) | VOITHD854.6 | ZF 6AP1200 | |
| | 16 × 37 | 90 km/h* | _ | |
| | 19 × 37 | 100 km/h* | 100 km/h* | |
| | 21 × 38 | _ | 100 km/h* | |
| | | | | |

*) With speed limiter

Optional:

- · Driver door with anti-aggression collapsible window · 60° rotation of driver seat
- De-icing and electric powered left and right external mirror

Optional:

Manual control

